

Experts in nutrition and weight management



2017 Results

23 February 2017



This document has been prepared by NATURHOUSE HEALTH S.A. ("NATURHOUSE" or the "Company") for its exclusive use during the presentations announcing the Company's results of 2017. NATURHOUSE does not authorise its dissemination, publication or use by any other person, whether physical or legal, to an end other than that which has been expressed above, unless they have prior express consent in writing from NATURHOUSE, and neither does it, consequently, accept any responsibility for the content of the document if it is used to an end other than that expressed above without the authorisation of the Company.

Readers are warned that the information in this document has not been audited by the Company's auditors and it has been summarised. The information and the opinions and statements contained in this document have not been verified by independent third parties and, unless another source is expressly mentioned, they have been drawn up by the Company.

This document contains forecasts and estimates relating to the business progress or results of the Company in the future. These forecasts respond to the current opinion and expectations of NATURHOUSE HEALTH, S.A. These forecasts, that are uncertain by nature, are affected by risks, including those mentioned in the prospectus for the IPO and the offering and listing of NATURHOUSE shares, approved by the CNMV (Spanish stock exchange commission) and recorded in its official register on 9 April 2015, and it is available to investors on the issuer's website (www.naturhouse.com) and that of the CNMV (www.cnmv.es). These risks may cause real results to be significantly different to said forecasts or estimates.

The contents of this document must be taken into account by all individuals or entities that may have to make decisions or draw up or disseminate opinions regarding shares issued by NATURHOUSE HEALTH SA, and in particular by the analysts that make use of this document.

This document is not an offer of sale or subscription and neither is it an invitation to subscribe to or acquire NATURHOUSE shares or any other securities in Spain or in any other jurisdiction.



- Main Figures
- **Consolidated Profit & Loss Account**
- **Gales and EBITDA by Country**
- Naturhouse Centres
- Net Cash & Dividends
- **Consolidated Balance Sheet**
- **Given Strategy & Outlook**
- **D** Price Sensitive Information Notes for the Period



We have proposed⁽¹⁾ the final dividend payment for 2017 of €0.12/share to be paid on 7 May 2018, leading to a total dividend for 2017 of €0.32/share and reaching a payout of 96.7% and a per-dividend yield of 7.92%^{(2).}

Our 2017 payout and EBITDA margin commitments have been met.

EBITDA margin of 31% in 2017, inside the forecast range (30%-35%). This figure is double the industry average in the US^{(3).}

Payout rate of 96.7% in 2017, significantly higher than the forecast 85%.

+81 net openings in 2017. We did not achieve the forecast amount due to the provisional situation in Poland, but all other countries grew at the previously forecast rate.

2,360 centres, a new record.

The introduction of new products and new marketing tools has meant we have been able to attract new customer profiles.

We launched in Ireland with a project consisting of 19 openings.

	2016	2017	%
Sales	97,815	94,700	-3.2%
EBITDA	32,622	29,292	-10.2%
EBITDA Margin	33.4%	30.9%	
Net Income	22,504	19,855	-11.8%
Centres	2,279	2,360	81
Countries	32	33	1
Net Cash Position	12,814	5,191	-59.5%

In Thousand of euros

(1) Approval of this dividend is planned for the next General Shareholders' Meeting.

(2) Calculated according to the Naturhouse closing price on 31 December 2017 (€4.04/share) taking as a reference the two interim dividends for 2017 (total amount €0.32/share).
(3) Weight Watchers, GNC, Vitamin Shoppe, Nutrisystem and Herbalife.



	2016	2017	Growth (%)
Total Sales	97,815	94,700	-3.2%
Procurements	-28,638	-27,120	-5.3%
Gross profit	69,177	67,580	-2.3%
Gross profit margin	70.7%	71.4%	
Personnel	-19,268	-20,390	5.8%
Other operating expenses	-17,764	-18,644	5.0%
Other Income	477	746	56.4%
EBITDA	32,622	29,292	-10.2%
EBITDA Margin	33.4%	30.9%	
Amortization & Impairments	-1,247	-1,030	-17.4%
EBIT	31,375	28,262	-9.9%
EBIT Margin	32.1%	29.8%	312%
Financial results	-91	-40	-56%
Share of profit (loss) of associated (Ichem)	820	434	-47.1%
EBT	32,104	28,656	-10.7%
Taxes	-9,622	-8,808	-8.5%
Minorities	22	7	-67.7%
Net profit	22,504	19,855	-11.8%
Net profit margin	23.0%	21.0%	

In thousands of euros

Note 1: EBITDA definition: operational result + amortisation of fixed assets + impairment and results due to disposal of fixed assets.

Sales according to country

_			
	2016	2017	Growth (%)
France	41,074	40,875	-0.5%
Spain	19,181	19,343	0.8%
Italy	22,473	20,764	-7.6%
Poland	12,501	11,208	-10.3%
Rest countries	2,587	2,510	-3.0%
Total	97,815	94,700	-3.2%
International Segmen	78,634	75,357	-4.2%

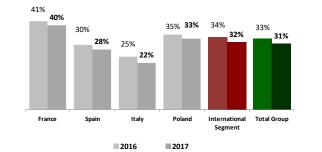
In thousands of euros

EBITDA development according to country

	2016	2017	Growth (%)
France	17,044	16,171	-5.1%
Spain	5,844	5,473	-6.4%
Italy	5,569	4,559	-18.1%
Poland	4,418	3,746	-15.2%
Rest	-253	-657	-159.8%
TOTAL	32,622	29,292	-10.2%
International Segm	26,778	23,819	-11.1%

In Thousands of euros

EBITDA margin development according to country (%)



□Turnover at the end of 2017 stood at €94.7m, highlighting the positive performance of the domestic market, which has grown for the second year running.

Poland is still affected by the transition in the country's management, although we remain optimistic about turning this situation around in 2018 due to the steps we have taken in the country.

France was affected in the fourth quarter by the sporadic rise in the number of transfers between franchisees, thus leading to a period of limited activity. Italy, meanwhile, has been affected by the continued weakness of retail sales, not only generally but also for pharmaceutical products. The market has also been affected by the restructuring of the commercial department, which has led to an isolated drop in productivity. Both countries showed growth at the beginning of 2018.

□EBITDA stands at €29.3m, due to fewer sales, the restructuring of the commercial department (€0,99m) and expansion costs in new countries⁽¹⁾ €0.78m. Excluding these effects, the EBITDA would have stood at 31,07 million of euros (-4.7%)

□ The EBITDA margin stands at 31%, within the range forecast for 2017 (30%-35%). This EBITDA margin almost doubles the industry average in the US⁽²⁾.

□Net profits come to €19.86m, due to the aforementioned reasons and the reduced contribution by Ichem.

□ The strategy launched in 2016 of adding senior sales profiles to our team, introducing new products and committing to more efficient advertising in line with new market requirements was completed in 2017. The aim of this strategy was to boost sales, increase store profitability and increase the customer base, making us optimistic about the Group's performance in 2018.

GUIDANCE for 2018

✓ Keep the EBITDA margin within the 30%-35% range.
✓ Payout>85%.

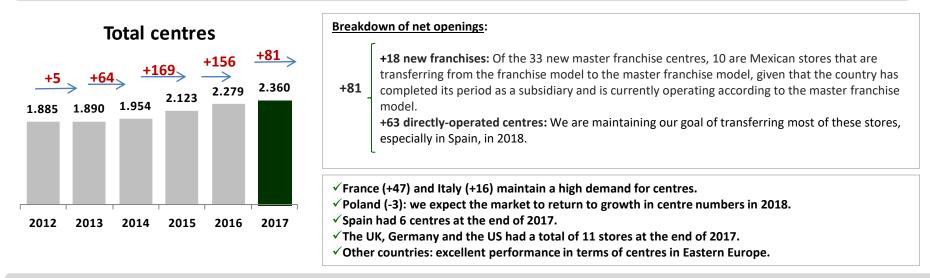


2,360 centres, a new record.

+33 countries, after launching in Ireland in September under the master franchise model.

81 net openings at the end of 2017. We did not achieve the forecast amount due to the provisional situation in Poland, but all other countries grew at the previously forecast rate.

France and Italy continue with their positive performances, showing how attractive the brand is in both countries.

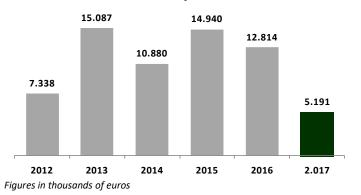


1,893 centres are franchises, 234 are directly-operated stores and 233 are master franchises

_		2016			2017		201	l7 Net Ope	nings
	Total	DOS	Franchise	Total	DOS	Franchise	Total	DOS	Franchise
France	596	28	568	643	37	606	47	9	38
Spain	583	69	514	589	89	500	6	20	-14
Italy	459	47	412	475	56	419	16	9	7
Poland	351	8	343	348	29	319	-3	21	-24
Rest of Countries	90	19	71	72	23	49	-18	4	-22
Masterfranchise Countries	200	0	200	233	0	233	33	0	33
	2,279	171	2,108	2,360	234	2,126	81	63	18



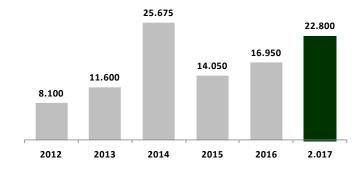
We continue to generate high levels of net cash, thus guaranteeing one of the most attractive dividends on the Spanish Stock Exchange



Net cash position *

(2) This does not include the €10m pending repayment from the Spanish Tax Authority. €4m were repaid on 22 January, and the rest is expected to be paid before January 2019.

Dividends



Figures in thousands of euros Note 1: Data from 2012, 2013 and 2014 include SAS Naturhouse in all periods

□Our net cash position at the end of 2017 stood at €5.2m, after paying out €22.8m in dividends in 2017 and in anticipation of the repayment of €10m from the Spanish Tax Authority. If we include this latter amount, our net cash position at the end of 2017 would have stood at €15.2m.

□ The final dividend for 2017 at €0.12/share has been proposed, to be paid on 7 May. With this amount, the total dividend for 2017 comes to €0.32/share, showing a payout rate of 97.6% and placing per-dividend yield at 7.92%⁽³⁾. This dividend will be subject to the approval of the forthcoming General Shareholders' Meeting.



	2016	2017
Intangible assets	1,897	1,687
Property, plant & equipment	4,869	5,035
Non current financial assets	992	1,038
Investment in associated companies	3,208	3,136
Deferred tax assets	272	324
Non current Assets	11,238	11,220
Inventories	4,231	4,449
Trade receivables	4,806	4,373
Current tax assets	5,921	9,373
Other current assets (anticipated spendings)	922	1,095
investment in related companies	49	1
Cash & equivalents	16,081	8,326
Current assets	32,010	27,617

TOTAL ASSETS	43,248	38,837
Equity	27,146	24,503
Non current provisions	1,030	1,143
Non current borrowings	3,177	3,080
Long term accrued expenses	401	362
Non current liabilities	4,608	4,585
Current borrowings	90	55
Suppliers	5,281	4,790
Suppliers related companies	4,418	3,560
Current tax liabilities and other payables	1,705	1,344
Current liabilities	11,494	9,749
TOTAL LIABILITIES	43,248	38,837

In Thousands of euros



Our main goal is to continue to create value for our shareholders and remain at the forefront of the Spanish Stock Exchange in terms of dividend policy

□ Focus on growth

- ✓ France, Italy and Poland: a focus on increasing franchise numbers and the average per-customer spend.
- ✓ Continue bolstering growth in Spain: transferring directly-operated stores to franchises and increasing the average per-customer spend.
- ✓ Boost international growth, which will continue to have a negative effect on EBITDA in 2018 (at least).
- ✓ The addition of new countries through master franchise contracts.
- \checkmark The opening of directly-operated stores in locations where Naturhouse is not present and where sufficient demand for our services has been identified, as a prior step to future franchises.

□ Improvements in management

- ✓ Introduction of marketing tools and new products, which mean we can increase our customer base, focusing on young customers and men.
- ✓ Improve average sales per store, through increased support for centres with the recent addition of technical staff and an improvement in the internal management system.
- \checkmark Introduction of new products. We are constantly analysing this element in order to incorporate new products that are or may become market trends.
- U We will maintain the strength of our balance sheet and our considerable cash generation capacity.



Material facts for the period

- □ 18 January 2017: Net openings for 2016
- □ 27 February 2017: Final dividend for 2016
- □ 27 February 2017: 2016 results
- □ 27 February 2017: Annual Corporate Governance Report
- □ 27 February 2017: Annual Report on Director Remuneration
- □ 22 March 2017: Notice of General Shareholders' Meeting
- □ 27 April 2017: Agreements adopted by the General Shareholders' Meeting 2017
- 28 April 2017: Results for 1Q17
- □ 4 April 2017: Appointment of Managing Director in France
- □ 15 June 2017: Changes in the membership of the Board of Directors
- □ 19 June 2017: Resignation of Managing Director of Poland and a new organisational structure for the country
- □ 21 July 2017: Interim dividend for 2017
- □ 21 July 2017: Publication of results for 1H17
- □ 21 July 2017: Changes in the Board of Directors' commissions
- **28** July 2017: Information on dividends
- □ 1 August 2017: Change of corporate address
- 22 October 2017: Results for 2Q17
- □ 20 November 2017: Appointment of Managing Director in Poland



CONTACT

María Pardo Martinez Investor Relations Manager Tel: +34 914323953 Email: accionista@naturhouse.com